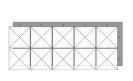
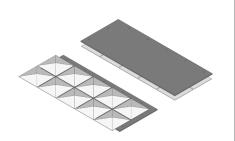
PINNACLE

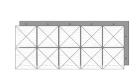
CELESTIO COLLECTION

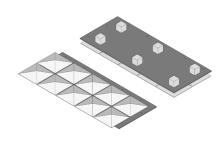
STANDARD TILE

LIGHTING STANDOFF









SPECIFICATIONS

• SPECIES (s)

Defined by color (see color chart)

CUT PATTERN

Angled

THICKNESS

*15/16 inches (23.81 mm) Standard *2 7/16 inches (61.91 mm) w/ Lighting Standoff

INSTALL DIRECTION

Horizontal, Vertical or Diagonal

INSTALLATION

Construction Adhesive & Screws

• GRADE (s)

Character

• COVERAGE/TILE

*2.05 sf. (0.190 m2) Standard *2.05 sf. (0.190 m2) w/ Lighting Standoff

WEIGHT/TILE

*3.50 lbs. (1.59 kg) Walnut - Standard

*4.50 lbs. (2.04 kg) Oak - Standard

*4.00 lbs. (1.81 kg) Walnut - w/ Lighting Standoff * 4.80 lbs. (2.18 kg) Oak - w/ Lighting Standoff

TILES/BOX

8 Standard

6 w/ Lighting Standoff

SURFACE TEXTURE (ST)

Defined by color (see color chart)

COVERAGE/BOX

*16.40 sf. (1.524 m2) Standard

*12.30 sf. (1.143 m2) w/ Lighting Standoff

WEIGHT/BOX

*31.70 lbs. (14.38 kg) Walnut - Standard

*39.70 lbs. (18.01 kg) Oak - Standard

*27.70 lbs. (12.56 kg) Walnut - w/ Lighting Standoff

*32.50 lbs. (14.74 kg) Oak - w/ Lighting Standoff

* Weight, coverage and dimensions may vary depending on finish and the natural expansion and contraction of wood.

COLORS / WOOD - 8 AVAILABLE

















COLORS / ACRYLIC - 1 STANDARD • 4 CUSTOM













Product Sample DisclaimerCreated to be a one-of-a-kind piece of nature's artistry, each and every Duchâteau* wood product carries distinct variations in finish, patina, texture, grain and overall character that create the unique diversity and natural elegance of our 3D Wood Wall Panels. It is virtually impossible to capture – in a small sample – the entire range of color variation and character that will be present in the wall covering you will receive. To better understand the unique look of a DuChâteau finished wall covering in your space, we recommend consulting your sales representative for more details.

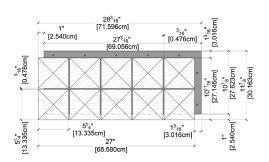
Installation and Performance Disclaimer
Environmental conditions, such as exposure to light, and fluctuations in temperature and humidity, will greatly affect product performance from initial installation throughout its life. Refer to our website for installation guidelines or see your local sales representative for more information on proper steps and specific environmental conditions to successfully install, care for and ensure the lifelong performance of your 3D Wood Wall Panels.

PINNACLE

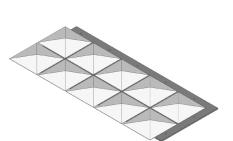
CELESTIO COLLECTION

STANDARD TILE


LIGHTING STANDOFF




TOP VIEW DIMENSIONS



TOP VIEW 3D MODEL



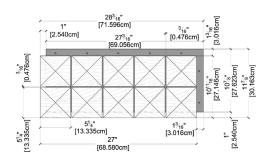
BOTTOM VIEW DIMENSIONS



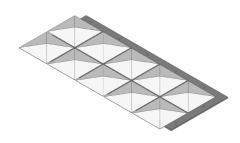
BOTTOM VIEW 3D MODEL




SIDE VIEW



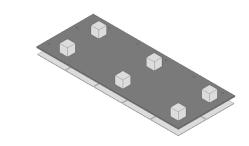
TOP VIEW DIMENSIONS



TOP VIEW 3D MODEL



BOTTOM VIEW DIMENSIONS



BOTTOM VIEW 3D MODEL



Product Sample Disclaimer
Created to be a one-of-a-kind piece of nature's artistry, each and every Duchâteau' wood product carries distinct variations in finish, patina, texture, grain and overall character that create the unique diversity and natural elegance of our 3D Wood Wall Panels. It is virtually impossible to capture – in a small sample – the entire range of color variation and character that will be present in the wall covering you will receive. To better understand the unique look of a DuChâteau finished wall covering in your space, we recommend consulting your sales representative for more details.

Installation and Performance Disclaimer
Environmental conditions, such as exposure to light, and fluctuations in temperature and humidity, will greatly affect product performance from initial installation throughout its life. Refer to our website for installation guidelines or see your local sales representative for more information on proper steps and specific environmental conditions to successfully install, care for and ensure the lifelong performance of your 3D Wood Wall Panels.

