JIG

CELESTIO LEGNO COLLECTION

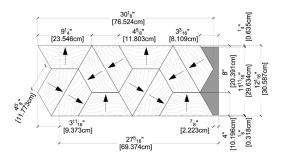
WOOD



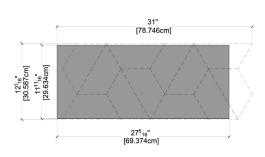
TOP VIEW



TOP VIEW 3D MODEL



TOP VIEW DIMENSIONS



BOTTOM VIEW DIMENSIONS



BOTTOM VIEW 3D MODEL



SIDE VIEW

SPECIFICATIONS

+ SPECIES (s)

Defined by color

• CUT PATTERN

Angled

THICKNESS

*15/16 inches (23.81 mm)

• INSTALL DIRECTION

Horizontal, Vertical or Diagonal

INSTALLATION

Construction Glue & Nails

• GRADE (s)

Character

• COVERAGE/TILE

*2.33 sf. (0.216 m2)

WEIGHT/TILE

*6.10 lbs. (2.76 kg) Walnut *6.80 lbs. (3.08 kg) Oak

• TILES/BOX

8 Pieces

* SURFACE TEXTURE (ST)

Defined by color

COVERAGE/BOX

*18.64 sf. (1.731 m2)

WEIGHT/BOX

*52.50 lbs. (23.81 kg) Walnut *58.10 lbs. (26.35 kg) Oak

* Weight, coverage and dimensions may vary depending on finish and the natural expansion and contraction of wood.

COLORS / WOOD - 8 AVAILABLE





OAK LIGHT WIRE BRUSH








LIGHT WIRE BRUSH











s

Product Sample Disclaimer
Created to be a one-of-a-kind piece of nature's artistry, each and every Duchâteau' wood product carries distinct variations in finish, patina, texture, grain and overall character that create the unique diversity and natural elegance of our 3D Wood Wall Panels. It is virtually impossible to capture – in a small sample – the entire range of color variation and character that will be present in the wall covering you will receive. To better understand the unique look of a DuChâteau finished wall covering in your space, we recommend consulting your sales representative for more details.

Installation and Performance Disclaimer
Environmental conditions, such as exposure to light, and fluctuations in temperature and humidity, will greatly affect product performance from initial installation throughout its life. Refer to our website for installation guidelines or see your local sales representative for more information on proper steps and specific environmental conditions to successfully install, care for and ensure the lifelong performance of your 3D Wood Wall Panels.