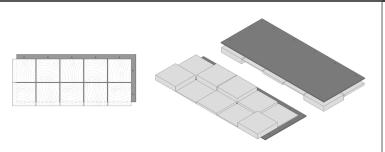
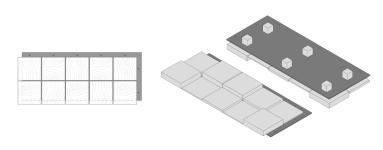
# COBBLE

CELESTIO COLLECTION

STANDARD TILE

LIGHTING STANDOFF





### SPECIFICATIONS

#### • SPECIES (s)

Defined by color (see color chart)

#### CUT PATTERN

Straight

#### THICKNESS

\*1 7/16 inches (36.51 mm) Standard \*2 15/16 inches (74.61 mm) w/ Lighting Standoff

### • INSTALL DIRECTION

Horizontal, Vertical or Diagonal

#### INSTALLATION

Construction Adhesive & Screws

#### • GRADE (s)

Character

#### • COVERAGE/TILE

\*2.45 sf. (0.228 m2) Standard \*2.45 sf. (0.228 m2) w/ Lighting Standoff

#### WEIGHT/TILE

\*8.00 lbs. (3.63 kg) Walnut - Standard \*9.20 lbs. (4.17 kg) Oak - Standard \*8.40 lbs. (3.81 kg) Walnut - w/ Lighting Standoff \*9.60 lbs. (4.35 kg) Oak - w/ Lighting Standoff

### TILES/BOX

6 Standard 4 w/ Lighting Standoff

#### SURFACE TEXTURE (ST)

Defined by color (see color chart)

#### COVERAGE/BOX

\*14.70 sf. (1.366 m2) Standard \*9.80 sf. (0.910 m2) w/ Lighting Standoff

#### WEIGHT/BOX


\*51.70 lbs. (23.45 kg) Walnut - Standard \*58.90 lbs. (26.72 kg) Oak - Standard \*37.30 lbs. (16.92 kg) Walnut - w/ Lighting Standoff

\*42.10 lbs. (19.10 kg) Oak - w/ Lighting Standoff

\* Weight, coverage and dimensions may vary depending on finish and the natural expansion and contraction of wood.

### COLORS / WOOD - 8 AVAILABLE











LIGHT WIRE BRUSH







## COLORS / ACRYLIC - 1 STANDARD • 4 CUSTOM













**Product Sample Disclaimer**Created to be a one-of-a-kind piece of nature's artistry, each and every Duchâteau\* wood product carries distinct variations in finish, patina, texture, grain and overall character that create the unique diversity and natural elegance of our 3D Wood Wall Panels. It is virtually impossible to capture – in a small sample – the entire range of color variation and character that will be present in the wall covering you will receive. To better understand the unique look of a DuChâteau finished wall covering in your space, we recommend consulting your sales representative for more details.

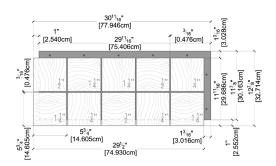
Installation and Performance Disclaimer
Environmental conditions, such as exposure to light, and fluctuations in temperature and humidity, will greatly affect product performance from initial installation throughout its life. Refer to our website for installation guidelines or see your local sales representative for more information on proper steps and specific environmental conditions to successfully install, care for and ensure the lifelong performance of your 3D Wood Wall Panels.

# COBBLE

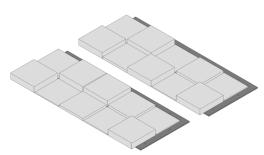
## CELESTIO COLLECTION

### STANDARD TILE


### LIGHTING STANDOFF




TOP VIEW DIMENSIONS



TOP VIEW 3D MODEL



BOTTOM VIEW DIMENSIONS

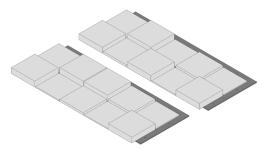


BOTTOM VIEW 3D MODEL

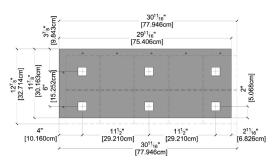


30<sup>1</sup>½<sub>6</sub>" [77.946cm] 1" [2.540cm] 29<sup>1</sup>/<sub>16</sub>" [75.406cm] 11' 5<sup>3</sup>/<sub>4</sub>" [14.605cm] 1<sup>3</sup>/<sub>16</sub>" [3.016cm] 29½" [74.930cm]

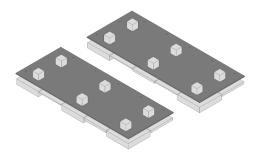
TOP VIEW DIMENSIONS



TOP VIEW 3D MODEL



BOTTOM VIEW DIMENSIONS



BOTTOM VIEW 3D MODEL



SIDE VIEW



Product Sample Disclaimer
Created to be a one-of-a-kind piece of nature's artistry, each and every Duchâteau' wood product carries distinct variations in finish, patina, texture, grain and overall character that create the unique diversity and natural elegance of our 3D Wood Wall Panels. It is virtually impossible to capture – in a small sample – the entire range of color variation and character that will be present in the wall covering you will receive. To better understand the unique look of a DuChâteau finished wall covering in your space, we recommend consulting your sales representative for more details.

Installation and Performance Disclaimer
Environmental conditions, such as exposure to light, and fluctuations in temperature and humidity, will greatly affect product performance from initial installation throughout its life. Refer to our website for installation guidelines or see your local sales representative for more information on proper steps and specific environmental conditions to successfully install, care for and ensure the lifelong performance of your 3D Wood Wall Panels.